

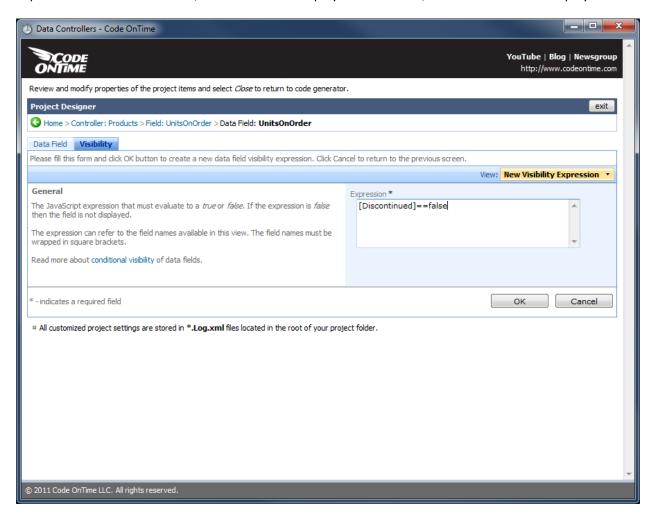
USER GUIDE

Conditional Visibility of Fields and Categories

Conditional Visibility of Fields

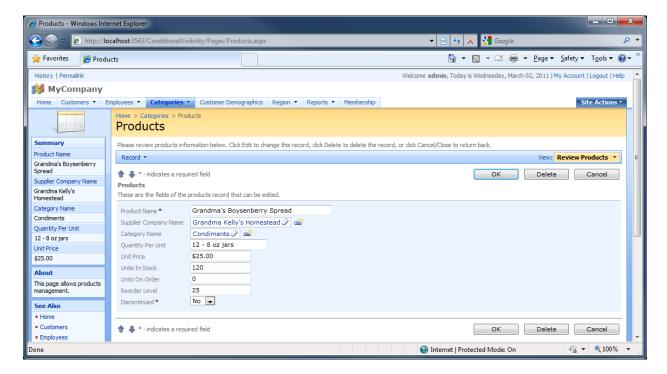
You can control the visibility of a data field based on a defined condition. Let's use the *Northwind* sample database as an example. In the *Products* page, there are the fields *Discontinued* and *Units On Order*. When *Discontinued* is equal to true, we would like the *Units On Order* field to not be displayed.

Run *Code On Time Generator*, select the project name you wish to edit, and press *Design*. Select the *Products* data controller, and switch to *Fields* tab. Select the *UnitsOnOrder* field and switch to *Data Fields*. Click on the data field that resides in the *Products* category and switch to *Visibility* tab. On the action bar, press *New | New Item*. In the *Expression* field, type "[Discontinued]==false". When the expression evaluates to a true, the field will be displayed. Otherwise, the field will not be displayed.

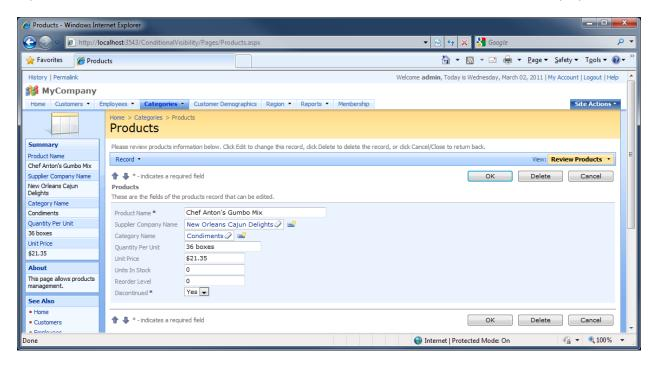


Save the visibility condition, close the designer, and generate the application. When the page loads, navigate to the *Products* page.

If you open the detail view of a record with *Discontinued* set to "No", you will be able to view the *Units On Order* field.

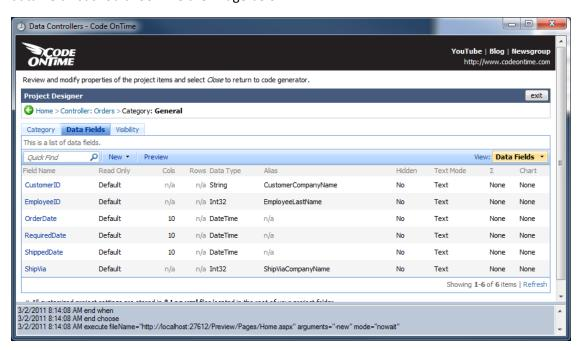


If you view a field with a Discontinued of "Yes", then the Units On Order field will not be displayed.

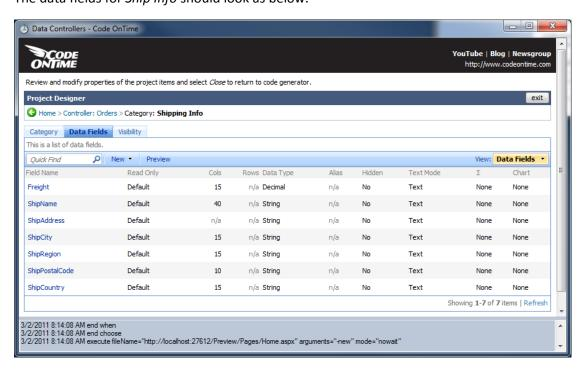


Conditional Visibility of Categories

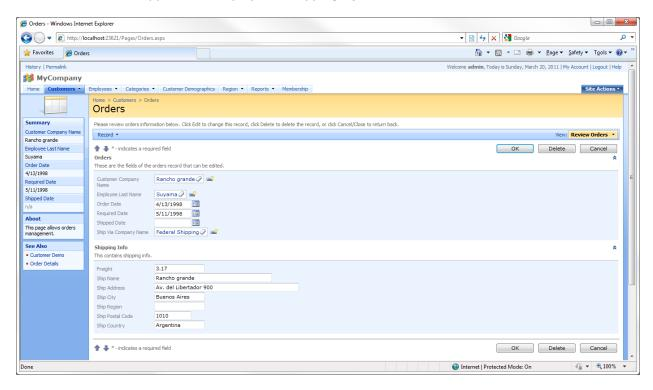
You can also specify the visibility of categories based on specific conditions. Create two categories for *Orders* detail view, *General* and *Shipping Info*, and populate them with data fields. The *General* category data field list should look like the image below.



The data fields for Ship Info should look as below.



Now, switch to the *Visibility* tab of the *Shipping Info* category. Create a new visibility condition by pressing *New | New Item*. We will want to hide the *Shipping Info* category when Shipped Date has a value. Otherwise, the category will be displayed. To implement this, type "[ShippedDate]==null". Save and generate the application. When you select an order, you will see the conditional visibility at work. An order without a *Shipped Date* displays the *Shipping Info*.



An order with a Shipped Date does not display the Shipping Info.

